

Healthcare Facilities Assessment Results Summary

facilities are part of this initiative 151

people in the catchment area of facilities 28,000,000+

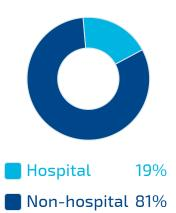
sestimated funding needs for all 151 facilities* \$9,761,000

*Based on cost estimates received to-date from 108 facilities

Average Facility Request \$64,643

Median Facility Request \$58,398

assessed facility by type



An Investment in Life

Dioceses, congregations, and Bishops' conferences have responded to this assessment to determine the conditions of Catholic healthcare facilities, and to estimate the cost of strengthening capacity to meet international WASH standards and prevent further spread of COVID-19 and other diseases.

countries

23

Albania Angola **Burkina Faso** Cameroon DRC **Ethiopia** Ghana Haiti India Kenya Malawi Mali **Nigeria** Peru **Philippines** Senegal Sierra Leone **South Sudan** Tanzania **Thailand Uganda Zambia Zimbabwe**

Roundtable convened by

DICASTERY FOR PROMOTING INTEGRAL HUMAN DEVELOPMENT

Assessment analysed with the help of

GLOBAL WATER 2020



Basic water service results



63% OF FACILITIES LACK BASIC WATER SERVICES

CATCHMENT AREA OF FACILITIES



2.4 MILLION

people are in a zone with a health facility that provides a basic water service according to WHO standards




No 92%

25.7 MILLION

people are in a zone with a health facility which lacks basic water services

Basic hygiene service results



CATCHMENT AREA OF FACILITIES



5.3 MILLION

people are in a zone with a health facility that provides a basic water hygiene according to WHO standards



No 81%

22.8 MILLION

people are in a zone with a health facility which lacks basic hygiene services

Basic sanitation service results

90%

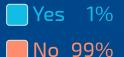
OF FACILITIES LACK BASIC SANITATION SERVICES

CATCHMENT AREA OF FACILITIES



413 THOUSAND

people are in a zone with a health facility that provides a basic sanitation services



27.6 MILLION

people are in a zone with a health facility which lacks basic sanitation services

Where pregnant women are expected to bring water for delivery



OF FACILITIES ASSESSED

^



1 BABY DELIVERED EACH DAY

in **22** facilities where pregnant mothers are expected to bring their own water



856,000 PEOPLE

live in the zone where facilities expect pregnant mothers to bring their own water



7 COUNTRIES

host facilities that face these obstacles

Roundtable convened by



Assessment analysed with the help of

